

8X brighter and longer lasting than solar garden lights! The Solar Dock Lite™ v5 is a great way to light up your dock or pier. During the day the solar panel collects the sun's energy and charges the batteries. At nightfall, Solar Dock Lite's sensor automatically turns on the super bright LED. With multiple units, your dock will provide an elegantly lit pathway for all to walk on. This unit is hands free and energy efficient! Lasts 18+ hours on a full charge and is brighter than conventional solar garden lights! Yes it lasts all night! Just place it on your dock post and you are ready to go!

What's Your Favorite COLOR? Seven colors Available! (Sold Separate)

That's right, your Solar Dock Lite is the only solar powered light in the world that has the ability to easily interchange different color LED's!! We know not everyone's favorite color is the same so choose from White, Blue, Green, Red, Orange, Yellow or Warm White! After all who wants the same color as their neighbor?













LED Life Expectancy (hours) **ELECTRICAL CHARACTERISTICS**

Nominal Voltage (v) Autonomy (hours) 16-20hrs *On full Charge Temperature Range 14-158° Fahrenheit

> 100,000 hrs

SOLAR CHARACTERISTICS

Solar Module Type Multicrystalline or Monocrystalline 0.60 watts Power (watts) Solar Module Efficiency (%) POWER SUPPLY

Battery Service Life

Body Material

Battery Type High Grade NiCd or NiMh Eco Friendly Battery Size Battery Capacity (mAh) 1000 mAhr or Larger Suggested Nominal Voltage (v) 1.2v / Battery

Battery Service Access PHYSICAL CHARACTERISTICS

Lens Material UV Stabilized PC External Lens Design NA Internal Lens design 360 Deg. Lenticular Water Proof Rating Fits over Post: See attached Info for sizes Height Width / Diameter

Custom Options, Sizes, & Colors Please Contact Please Contact Custom Hardware & Mounting * Information subject to change without notice



Lake Lite Inc. P.O. Box 414 105 W. Simon St. LaOtto, IN 46763

Phone: 260-918-2758 260-918-3540

E-mail sales@lakelite.com

www.lakelite.com

1-3 years (Varies with local Environment)

Yes: User Changeable / Replaceable

UV Stabilized PC

0.75 pounds



MODEL: LL-SDL-Round / Square / Rectangle



ADVANCED TECHNOLOGY = BRIGHT LONG-LASTING LIGHTS THAT MEET EXPECTATIONS

NEW! Fully Sealed Electronic circuit Board

External Lens Frosting

Internal 360 deg. Lenticular lens

3-1/8" ID Post (Brock Dock Post Covers)

2-3/8" OD Post Adaptor

2.00" or 1-7/8" OD Post Adaptor

1-5/8" OD Post Adaptor

Photo Pictured with Round Base on a Round Post

Fully silicone encapsulated solar panel increases charging performance & efficiency

Automatic night activation

Super High Intensity LED

UV stabilized polycarbonate

Internal user changeable 1.2v AA NiMh Battery

Optional Light Options | Square & Rectangle MODELS |

Please call or ask dealer



2 x 2" Square and 5-Sided Square



2" X 1-1/2" Rectangle



Lake Lite Inc. P.O. Box 414 105 W. Simon St. LaOtto, IN 46763

Phone: 260-918-2758 Fax: 260-918-3540 E-mail sales@lakelite.com



MODEL: LL-SDL-Round / Square / Rectangle



This product uses a 1.2v NiMh Battery: Volts: 1.2v Size: AA Capacity: 1000mA or Higher

DO NOT USE: 3.2v LiFePo4 or 3.7v Lithium type battery or Non rechargeable 1.5v batteries: they will damage this product

NEW:

Watch Online Installation Video!



NOTE: BATTERY MUST BE INSTALLED & CONNECTED TO FUNCTION

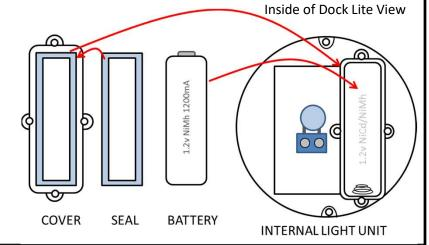
Assembling your light

- 1. Unscrew the top
- 2. Install battery in correct position.
- 3. Install the silicone seal in battery cover.
- 4. Install cover with 4-provided screws.

NOTE: Screw the cover down to apply pressure on the seal. This will ensure the battery compartment is fully water proof.

NOTE: Light is activated by darkness. (battery must be charged to light

NOTE: Product uses AA 1.2v NiMh 1000mA or higher Note: higher capacity will result in longer run times



Installing your light on the dock post

Optional Light Options Square & Rectangle MODELS |

Please call or ask dealer

Lights assembled with square or

rectangle bottoms only fit their

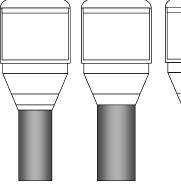
respective posts sizes listed above



2 x 2" Square and 5-Sided Square

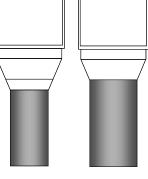


2" X 1-1/2" Rectangle

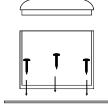




With Silicone Adaptor



Fits Inside **Brock Post &** 2-3/8" OD Post 3-1/8" ID Post



Universal **Flat Surface Mount**

Replace inside bolts with suitable mounting screws. (mounting screws not provided)

Use appropriate screw for desired material.

2.00" OD Post

•If your light is slightly loose on the post you may add a layer or two of tape around your post before securing it to the post with the provided set screw.

Fits

•A separate silicon sleave is included if you have a 1-7/8" OD post. There is only approximately 1/8" difference in size between this fitting and the 2-inch OD fitting. Note, you may have both sizes if you have added new sections to your dock. Remove Brock top cap, and press light inside the pipe. You may need to clear the glue from the inside of the pipe for your light to fit. You may drill a set screw if you wish.



Lake Lite Inc. P.O. Box 414 105 W. Simon St. LaOtto, IN 46763

Phone: 260-918-2758 260-918-3540 E-mail sales@lakelite.com

MODEL: LL-SDL-Round / Square / Rectangle







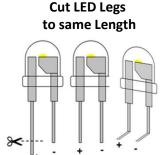




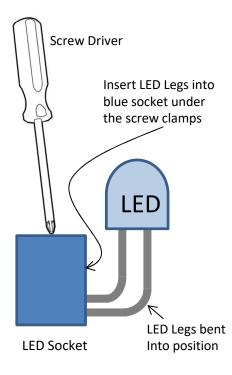
Changing LED Colors & LED Installation Color LED's - Sold Separately

- 1. Cut LED Legs to same length for best connection.
- 2. Insert LED into socket to test illumination in a dark room. If LED does not light, reverse Legs and reinsert until the LED illuminates.
- Insert LED Legs into the socket and use screw driver to clamp down the Legs into the blue socket.
- 4. Bend the LED upward as seen below.









Troubleshooting

Q: My light does not work.

- 1. Make sure battery is securely in place & in proper position.
- 2. Your LED may be installed backwards. Try reversing.

Q: My light has a short run time.

- Improper location. The light is powered by the sunlight, place light in direct sunlight.
- 2. Batteries may be dead, replace with new Ni-Cd or Ni-Mh batteries.
- 3. You may be using the BOOST option with low capacity batteries: Try purchasing Ni-Mh types of 2000-2500mA.

Q: My light is very dim.

- LED may have poor connection in socket: Check connection: (in a very rare instance the LED may be faulty, please contact us)
- 2. Batteries may be dead, replace with new Ni-Cd or Ni-Mh batteries. This is the most common reason.



CAUTION: BATTERY MUST BE RECYCLED OR DISPOSED OF PROPERLY.

Owner Registration Card

Please fill out and affix proper postage and return this owner registration card within 10 days to insure that your new Solar Dock Lite is covered by the limited warranty.

Life is covered by the limited warranty.	
Purchaser's	Name
Address	<u>.</u>
State	
Purchase Date: Number of Lights:	
Where Purch	nased (Store Name):
Model No	LL-SDL-(Round / Rectangle / Square)
LIPC No.	Varies On Different Models

Lake Lite Inc. P.O. Box 414, Laotto, IN 46763

Lake Lite Inc. 1-Year Limited Warranty

The retailer warrants the Solar Lites to be free from defects in workmanship and material present at time of shipment from the factory for a period of one year after the date of purchase by the original purchaser. We agree to correct such defects without charge or at our option replace with a comparable or superior model if the product is returned to the retailer. To obtain warranty service, you must present a copy of the receipt as proof of purchase. All costs of removing and reinstalling the product are you responsibility. Damage to any part such as by accident or misuse or improper installation or by affixing any accessories, is not covered by this warranty. There is no other express warranty. The retailer hereby disclaims any and all warranties, including but not limited to, those of merchantability and fitness for a particular purpose to the extent permitted by law. The duration of any implied warranty, which cannot be disclaimed, is limited to the time period as specified in the express warranty. Some states do no allow limitation on how long an implied warranty lasts, so the above limitation may not apply to you. The retailer shall not be liable for incidental, consequential, or special damages arising out of or in connection with product use or performance except as may otherwise be accorded by law. Some states do not allow the exclusion of incidental or consequential damage, so the above exclusion or limitation may apply to you. This warranty gives specific legal rights, and you may also have other rights, which vary from state to state. This warranty supersedes all prior warranties.



Lake Lite Inc. P.O. Box 414 105 W. Simon St. LaOtto, IN 46763

Phone: 260-918-2758 Fax: 260-918-3540

E-mail sales@lakelite.com

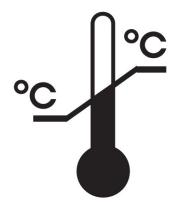


MODEL: LL-SDL-Round / Square / Rectangle

OPTIONAL HUMID CLIMATE MODIFICATION


NOTE: If you are located in a humid climate with frequent changes in barometric pressure or changes between rainy and hot sunny conditions, we suggest a modification to your solar dock post lights which will reduce and eliminate fogging or moisture build up inside the light. In such climates, a vent hole will allow the light to breathe.

Moisture inside the lights is not a result of rain water getting inside. Rather, hot and humid air gets into the light and when that air cools, creates condensation. This condensation can then accumulate into water. If you are experiencing these effects, please follow the below modification by adding one or two small vent holes to allow the light to breathe.



- 1. Remove the top solar unit and turn the lens upside down on a flat surface.
- 2. Use a 1/16" to 1/8" size drill bit and drill a VENT hole in the shown location at an angle.
- **3. Optional**: add second vent hole on the opposite side of the light









P.O. Box 414 105 W. Simon St. LaOtto, IN 46763

Phone: 260-918-2758 Fax: 260-918-3540

E-mail sales@lakelite.com