Commercial & Municipal: Heavy Duty Aluminum Floating Docks




Commercial & Municipal: Heavy Duty Aluminum Floating Docks














Commercial & Municipal: Commercial Gangways









5' × 80' ADA compliant commercial aluminum gangway









Commercial & Municipal: Commercial Marinas - Municipal Waterfront - Associations

Custom designed and fabricated to meet the needs of virtually any application, not only along the waterfront, but for a variety of industrial sites requiring specialty products. We specialize in the design and installation of products that are designed for restrictive parameters in relation to permitting, location, terrain, and limited space.



We work with all types of commercial entities:

 Commercial Marinas
 Municipalities
 Federal
 State Agencies • Homeowner Associations • Hydro Dam & Utility Companies




Commercial Marina Floating Dock System Mohawk Harbor, Schenectady, NY



Commercial Marina Floating Dock System City of Burlington, Lake Champlain, VT








Commercial & Municipal: Commercial Marinas - Municipal Waterfront - Associations











Shore Anchor Examples

Often site restrictions or permitting require no "in-water" anchoring for floating dock systems. Below are just a few examples of our commercial grade shore anchoring methods.



Above: Stiff arm anchoring example.





Above: Vertical beam shore mounts.





Commercial & Municipal: Commercial Floating Docks & Wave Attenuators














Commercial & Municipal: Commercial Pile Docks












Commercial & Municipal: Commercial Waterfront Construction

We are experienced with all phases of commercial waterfront construction. We offer on-site consultations and conceptual layouts. We will help you with all aspects of your project from consultation, design & permits, to service and installation. Please contact us today to start planning your project.



including pier replacement and new commercial pile docks.

Below: New crib dock as a foundation for the boathouse shown left.

YMCA Camp Chingachgook

Commercial Marina Systems

















Pile driving from 4" to 12" in diameter (larger if necessary)





Four portable workboats ranging from 24' to 40' in length.







WATERFRONT SOLUTIONS is a consulting service available for residential sites, commercial, municipal and state agencies. Our specialty is working within challenging parameters with regard to topography, shoreline accessibility, exposure, heavy currents, wetlands and ADA accessibility.





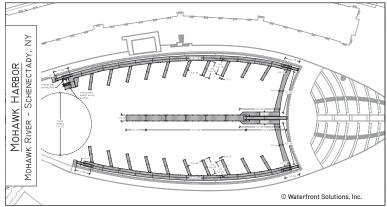
Our Services Include:


- Design Specifications for Bids
- Project Estimates for Architects, Municipal & Consulting Engineers & Land Planners
- Conceptual Designs
- Waterfront Surveys
- Anchoring Layout & Design
- Wind / Wave Analysis

We perform Project Designs for:

- Complete Marina Systems
- Municipal Waterfront Development and/or Revitalization Projects
- Boat Launches
- Wave Attenuation
- ADA Accessible Projects
- Waterfront Access Systems
- Commercial Paddle Launch Systems

Mohawk Harbor





Unique Innovative Solutions Concept * Design * Permitting

(941) 662-8701 • info@waterfrontsolutions.net • www.waterfrontsolutions.net