Boat Lifts: Ultimate Vertical Lifts

Ideal for boats from 6,000 to 32,000 lbs, our Ultimate Vertical Boat Lifts are manufactured with industrial quality hot-dipped galvanized steel. This lift is designed to be used in shallow, deep and fluctuating water applications. The 12,000 lb. and larger models are custom fabricated in modular sections for ease of seasonal handling.



24,000 lb. capacity lift with front end bow stop, vertical guide-ons and optional oil bath drives.







Ultimate Vertical Boat Lifts by The Dock Doctors®

- Vertical lifts from 6,000 lb. to 32,000 lb. capacity
- 9 ft. standard lift height (other heights available)
- Great for shallow or deep water applications
- Adaptable to boathouses for use with permanent docks
- High lift for rough water & fluctuating water levels
- 12,000 lb. & larger models fabricated in modular sections to facilitate the initial installation
- Industrial quality hot dipped galvanized steel construction, stainless steel cables & galvanized fasteners
- Custom heights, widths & lengths are available to accommodate your boat & location




Ultimate lift being installed by one of our crews using our portable workboat "Miss Doc".




6,000 lb. capacity Ultimate Boat Lift.



Boat Lifts: Ultimate Vertical Lifts










12,000 lb. capacity Ultimate Lift installed in a slip within a boathouse with standard vertical guides & upgraded oil bath drives.

Dock Doctors® Ultimate Vertical Boat Lifts

		# of	Maximum	Lifting	Overall	Overall	
Model #	Capacity	Drives	Beam	Height	Width	Length	Price*
STOCKI	ED MODELS						
6000	6,000 lbs.	2	9'	9'	11'	12'	\$ 16,300
9000	9,000 lbs.	2	10'	9'	12'	13'	\$ 18,300
CUSTO	M MODELS						
12000	12,000 lbs.	4	10' 7"	8' 9"	13'	14'	call to inquire
18000	18,000 lbs.	4	11' 6"	8' 9"	14'	16'	call to inquire
24000	24,000 lbs.	4	13'	8' 11"	16'	18'	call to inquire
32000	32,000 lbs.	4	14'	8' 11"	17'	20'	call to inquire
Auto Stop System (recommended option)							call to inquire

Custom sizes are available. Free delivery or pickup and save does not apply to Ultimate Boat Lifts.

*6K and 9K prices above include Gem remote control, sealed bearing and grooved cable winders, AC drives, (4) 7' vertical guide poles with PVC sleeves, (4) 24" adjustable legs and heavy-duty bunks with vinyl hull guard. Optional oil bath drives and full length guide-ons are available. Please inquire for pricing.









Left: 18,000 lb. capacity Ultimate Vertical Boat Lift with custom bunks for a catamaran hull and upgraded oil bath drives.

Boat Lifts: Boat Access & Seasonal Service Tools

Boarding Handle

Our marine-grade aluminum boarding handle provides a safe handhold when boarding your boat. Height from mount to top of handle is 48". See full details on page 15 or on our website.

Boarding Handle: \$135

Mount: \$90 (sold separately)



Sliding Boarding Step *Great for people and pets!*

Our sliding boarding step easily slides and retracts so you can safely board your boat from your dock. Securely attaches to your existing dock. Includes a safety handrail that can mount to either side of platform.

Sliding Boarding Step: \$1,155





Boat Lift Installation & Removal Tools

Make the seasonal installation and removal of your boat lift easier with a wheel kit and/or air bag lift system.

A Boat Lift Wheel Kits

Specifically designed for use with RGC® boat lifts.

BLW2045 (fits 2,000 – 4,500 lb. lifts): \$430 pair

BLW5060 (fits 5,000 - 6,000 lb. lifts): \$445 pair

BLW5075 (fits 5,000 – 8,000 lb. lifts): \$610 pair

Wheel kits include a pair of welded galvanized steel mounting brackets and a pair of heavy duty polyethylene wheels. BL5075 kit comes with (4) wheels.



Air Bag Lift Kits / Boat Lift Tubes

Designed to float your boat lift for seasonal installation and removal. Ideal when used in conjunction with a wheel kit (see photo on left).

B Enclosed Pillow Lift Bag:

250 lb. capacity: \$360 500 lb. capacity: \$560

© Boat Lift Tube:

500 lb. capacity: \$685

Each kit includes (1) lift bag or (1) tube with a connecting kit (carabiner and strap). Airbag inflates with air compressor with a standard 1/4" NPT air fitting (not included).

