

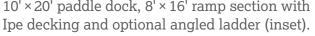
Floating Docks: Heavy Duty Aluminum Paddle Docks



Paddle Docks (Heavy Duty Aluminum)

- 7" Aluminum Track Frame
- 10"-12" freeboard pending sections, sizes, and decking choices
- Heavy duty, stainless-steel connection hinges
- Optional powder coated frame
- WearDeck[™] or Ipe decking
- Black polyethylene flotation filled with expanded polystyrene
- Optional marine-grade black vinyl edge fender





Paddle Docks: Heavy Duty Aluminum


Standard Size with WearDeck decking Price $8' \times 20'$ as low as \$8,775 $10' \times 20'$ as low as \$10,675 $8' \times 16'$ ramp section as low as \$6,700

Angled aluminum dock ladder \$515

Custom sizes and wider ramps available. Standard pricing includes a luminum frame, WearDeck $\mbox{\tt ``decking}$ and flotation.

Site conditions, exposure, anchoring details and ramp requirements to be determined for final pricing.

Please note: Our Aluminum Paddle Docks are not "stocked" items and do not qualify for Free Delivery or Pickup and Save. Please contact us for pricing and delivery/pickup time frames.



Floating Docks: Heavy Duty Aluminum Rowing Docks

Our heavy-duty, aluminum-frame rowing docks feature a modular design that allows for a variety of layout options. Suitable for commercial or residential applications.



Rowing Docks (Heavy Duty Aluminum)

- 7" Aluminum Track Frame with 6"-8" freeboard
- Heavy duty, stainless-steel connection hinges
- Modular track-style frame for multiple layout options
- Black polyethylene flotation filled with expanded polystyrene
- WearDeck[™] or Ipe decking
- Optional marine grade black vinyl edge fender
- Optional debris diverter to protects the dock from floating debris often seen in river settings



Heavy duty aluminum frame Rowing Dock with 38' \times 7' aluminum gangway and commercial kayak launch with ADA transfer platform. Our custom pile dock serves as a shore anchor.

Please note: Our Rowing Docks are not "stocked" items and do not qualify for Free Delivery or Pickup and Save. Please contact us for pricing and delivery/pickup time frames.



determined for final pricing.

Hinge Connections as low as \$469



decking and flotation. Custom sizes & wider ramps available.

Site conditions, anchoring & ramp requirements to be

Edge Fender
\$ 13.50 per foot installed



Debris Diverter starting at \$ 3,679



Axle & Wheel Mounts \$895/set for seasonal installation & removal



Angled Ladder \$515



Paddle Craft Launch Docks: Floating Launch Docks

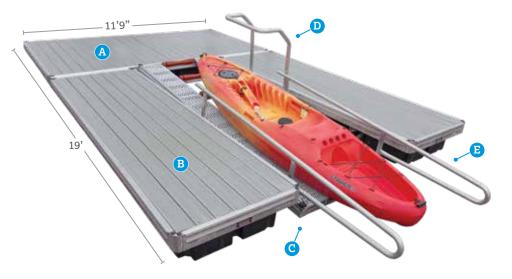


Residential Dock & Launch System

- Medium-duty 5" tall universal track-style frame
- Polyethylene flotation filled with expanded polystyrene
- Sure-Step non-skid surface on the launch platform
- Boarding handle and grab and launch bars
- Includes 5/4" × 6" WearDeck™ decking







Dock & Launch System: Medium Duty Residential

Featuring a 5" tall aluminum frame, and $19' \times 11'9$ " overall size, our medium duty dock and launch system includes:

- \triangle (1) main frame (7' × 11' 9")
- Boarding handle
- **B** (2) dock fingers (12' × 3' 6")
- E Grab and launch rails
- C Launch ramp (4' × 12') with built-in rollers & Sure-Step® non-skid decking

* as low as \$17,995

*Site conditions, anchoring & decking selection are necessary to determine final pricing. Please call for a free estimate.

Please note: Our floating Dock & Launch Systems are not "stocked" items and do not qualify for Free Delivery or Pickup and Save. Please contact us for pricing and delivery/pickup time frames.

Commercial Dock & Launch System

- Heavy-duty 7" universal track-style frame (meets commercial & municipal quality standards)
- Can be used as a complete system or in conjunction with any of our custom floating dock systems
- Sure-Step non-skid surface on the launch platform
- Boarding handle and grab and launch bars
- Includes 5/4" × 6" WearDeck™ decking
- Optional ADA accessible options include transfer platform, ADA curbing and rails





Dock & Launch System: Heavy Duty Commercial

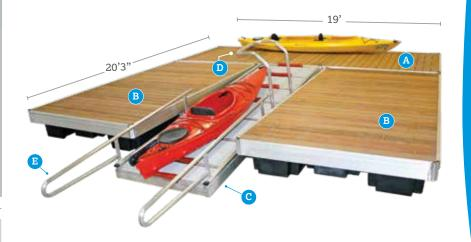
Featuring a 7" tall aluminum frame, and $20'3" \times 19'$ overall size, our heavy duty commercial dock and launch system includes:

- A (1) main frame (7' × 19')
- Boarding handle
- **B** (2) dock fingers (7' × 13' 4")
- **E** Grab and launch rails
- C Launch ramp (4'4" × 15')
 with built-in rollers & Sure-Step® non-skid decking

* as low as \$25,750

*Site conditions, anchoring & decking selection are necessary to determine final pricing. Please call for a free estimate.

Please note: Our floating Dock & Launch Systems are not "stocked" items and do not qualify for Free Delivery or Pickup and Save. Please contact us for pricing and delivery/pickup time frames.





Paddle Craft Launch Docks & Lifts: Easily board & launch your paddle craft



Ideal for controlled bodies of water with minimal water fluctuation, our freestanding Launch Port System makes boarding and launching your craft a breeze. Sold as an independent launch or can be integrated into a *Dock Doctors* dock system.

Freestanding Launch Port System

- Ideal for controlled bodies of water with minimal water level fluctuation
- Fixed height non-skid Sure-Step® platform
- Non-marring Stoltz[®] rollers
- Includes (2) standard duty leg dock sections and launch ramp — custom layouts available for your specific site
- Optional grab and launch rails offer more control when gliding on and off the launch platform
- Optional boarding handle provides assistance in and out of the craft







Freestanding Launch Port	Standard Duty Aluminum	
Base unit includes: (A) (1) 4' × 10' and (B) (1) 4' × 8' standard duty leg dock sections and (C) (1) 4' × 12' launch ramp.	SURE-STEP*	
Item	Price	
Freestanding Launch Port System	\$ 6,175	
D Boarding handle (optional)	\$440	
Grab & launch rails (optional)	\$ 740	

If your water levels fluctuate, our launch port lift has a lifting height of 75" so you can easily launch your kayak, canoe or other small craft from your dock. The platform features non-skid Sure-Step® decking. A 30" handwheel raises and lowers the platform.

Launch Port Lift

- Non-marring Stoltz® rollers
- Non-skid Sure-Step® platform
- Stainless steel fasteners & cables
- 30" handwheel raises & lowers the platform
- 18" adjustable legs (other lengths available)

Specifications

Lifting Height	75"
Overall Width	73"
Overall Length	144"
Weight with platform	400 lbs.



Launch Port Lift	UNASSEMBLED	ASSEMBLED
Item	Price	Price
A Launch Port Lift	\$ 7,395	\$7,795
Boarding Handle (optional)	\$ 440	
Grab & Launch Rails (optional)	\$ 740	





Paddle Craft Lift: Residential Small Craft Lifts



Kayak Lift & Launch

- Mounts to seawalls or docks.
- Manual winch raises and lowers the platform
- Sure-Step® UV resistant decking on platform
- Boarding handle with built-in paddle storage hooks
- Adjustable aluminum & vinyl bunks
- Three models available
- FREE UPS shipping on models KL100-30 & KL100-66L
- Model KL400-72L ships freight visit our website for a shipping cost to your location

MODEL	A KL100-30	B KL100-66L	C KL400-72L
Lifting Height	30"	66"	72"
Max Craft Weight	100 lbs.	100 lbs.	400 lbs.
Max Craft Beam Width	38"	38"	51"
Ladder	NO	YES	YES
UPS Shippable*	YES	YES	NO (ships freight)


*FREE shipping on KL100-30 and KL100-66L within the continental USA. Optional accessories subject to regular ground shipping costs. Shipping additional for Model KL400-72L, please visit our website to calculate shipping cost to your location. Custom lifting heights available, contact us for details.













Model KL100-30 is ideal for sites that are a minimal distance from the water. With a lifting height of 30" it can accommodate crafts up to a 38" beam width. Includes manual winch, boarding handle, kayak leash and adjustable bunks.



Ships FREE within the continental USA

\$2,300



Model KL100-66L features a built-in ladder and has a lifting height of 66" and can accommodate crafts up to a 38" beam width. Includes manual winch, boarding handle, kayak leash and adjustable bunks.



Ships FREE within the continental USA

\$2,940



Designed for larger crafts Model KL400-72L features a built-in ladder and has a lifting height of 72" and can accommodate crafts up to 51" beam width. Includes manual winch, boarding handle, kayak leash and adjustable bunks.

Ships FREIGHT (shipping additional)

\$4,035

This model will accommodate the Hobie Mirage® Tandem

Optional Accessories



Kayak Roller: Assists in moving your kayak onto the bunks. Bolts to side of platform. Cannot be used in combination with Top Transition Step. \$230



Top Transition Step: Provides a platform for an easier transition to the ladder or the launch platform. Also assists with loading and unloading your craft. \$360



Concrete Installation Kit: For installation on concrete surface. Note: Requires an electric hammer drill with concrete bit sized for the rod listed.

KL100 kit: \$110 KL100 kit: \$119



Paddle Craft Storage Racks: Accessories for storing your paddle crafts

Marine-grade aluminum frame small craft storage racks. Available in freestanding, wall mounted, and dock mounted styles. Featuring arms with vinyl hull guards and end caps with built-in tie-down openings.

end caps with built-in tie-down openings and vinyl hull guard to protect your craft adjustable arms with eye-bolts for securing tie-downs B Single-Sided 3-Craft Storage Rack

Residential Aluminum Storage Racks

- Lightweight aluminum frame storage racks for storing canoes, kayaks, paddle boards and other small crafts
- Adjustable height arms with vinyl hull guards (additional arms available for custom configurations)
- Custom end caps with built-in tie down openings (tie-downs sold separately)
- Crafts can be secured with a cable and lock (not included).
- Stainless steel hardware

Optional Accessories

Adjustable Feet

Ideal for uneven ground. Includes 2 feet, mounting brackets and hardware.

\$210 (pair)

Additional **Support Arms**

Includes 2 arms, mounting brackets and hardware.

\$150 (pair)

Tie-Down Bungees

Adjustable-length (10-48") with a wrap-and-lock system so you can adjust the tension without unclipping the ends.

\$12 (each)














Storage Racks	MARINE GRADE ALUMINUM				
Storage Rack Style	Craft Capacity	Unit Weight	(W × D × H) Dimensions	Arm Length	PRICE
A Double-Sided Rack	6-crafts	102 lbs.	80" × 69" × 67"	35"	\$1,220
B Single-Sided Rack	3-crafts	76 lbs.	49" × 69" × 67"	35"	\$915
© Mini Rack (double-sided)**	3-crafts	42 lbs.	43" × 56" × 38"	upper 34" lower 18"	\$635
D Wall-Mounted Rack	3-crafts	44 lbs.	var.† × 38" × 84"	35"	\$680
E Adjustable Feet (pair)	n/a	10 lbs.			\$210
F Additional Arms (pair)††	n/a	8 lbs.		35"	\$150
G Tie-Down Bungees (each)	n/a	n/a			\$ 12 ea

All racks include allen wrench for assembly and adjustment of arm positions. Shipping or Delivery additional - please call for pricing or visit our website. *Assembly service available (additional charge) for racks that are picked-up or delivered only. **Double-sided mini rack is designed as a space saver and requires crafts to be positioned slightly angled on the bottom of the rack. †Wall mount rack dimensions are as follows: Width is variable depending upon installation, Depth is from wall to end of arm. ††Additional arms not available for (C) Mini Rack.

 ${\it Note: Paddle\ craft\ should\ be\ stored\ upside-down\ to\ prevent\ collection\ of\ water\ inside\ the\ craft.}$



Paddle Craft Storage Racks: Structurally designed for commercial use



Commercial Storage Racks

Our commercial / municipal storage racks are manufactured with marine-grade aluminum frames and are available in standard aluminum or black powder coated finish.

- Adjustable height arms with vinyl hull guards
- Custom end caps with built-in tie-down openings (tie-downs sold separately)
- Additional arms available
- Standard aluminum or optional black powder coated finish
- Freestanding and concrete mount models
- We can customize any of our storage racks for your specific needs

Commercial Storage Racks					STANDARD ALUMINUM	POWDER COATED BLACK
Storage Rack Style	Storage Capacity	Unit Weight	(W × D × H) Dimensions	Arm Length	PRICE	PRICE
A Freestanding (Double-Sided)	8-crafts	221 lbs.	93" × 69" × 83"	35"	\$2,535	\$ 3,195
B Concrete Mount	8-crafts	172 lbs.	76" × 69" × 72"	35"	\$2,375	\$ 2,995
C Additional Arms (pair) ††	1-craft	18 lbs.		35"	\$ 330	\$ 405

All racks include allen wrench for assembly and adjustment of arm positions. Shipping or delivery additional - please visit our website or call for pricing. * Assembly service available (additional charge) for racks that are picked-up or delivered only. Note: Concrete bases not included.


Note: Paddle craft should be stored upside-down to prevent collection of water inside the craft.







B Concrete mounted base for secure, permanent installations (concrete bases not included).







Vermont Showroom & Manufacturing Facility
19 Little Otter Ln, Route 7, Ferrisburgh, VT 05456

Cpen year-round!

Monday–Friday: 9am–4:30pm Saturday: 8am–12pm (April 19th thru June 28th) Closed Memorial Day Weekend and July 4th

Lake Placid / Saranac Lake Product Display 876 State Route 86, Ray Brook, NY 12977



No Staff – No Hours – Come by anytime and visit our outdoor product display Located midway between Lake Placid & Saranac Lake

ONLINE at: www.thedockdoctors.com see example projects and our full product line

800-870-6756

 $www.thedockdoctors.com\\info@thedockdoctors.com$





2025 STOCK CATALOG