Paddle by Dack Doctors Waterfront Specialists

PRICE INCREASE NOTICE

Since our catalogs were printed in January 2021, material suppliers are implementing 8% - 20% price increases. These increases are in many sectors of the commodity market from steel, aluminum, plastic, vinyl, lumber, and composite materials. We unfortunately can no longer absorb these increases and will need to implement a price increases on all stocked products. Prices for "order online" products on our website include the increase. Thank you for your understanding. Read more at: thedockdoctors.com/covid-updates

Kayak Lifts Storage Racks Paddlesport Trailers Rowing Docks Launch Systems Commercial & Residential scout clitte ss

800-870-6756 www.thedockdoctors.com/paddle-products

2021 CATALOG

STORAGE RACKS for kayaks, canoes & paddle boards



Marine-grade vinyl hull guards & custom end caps with built-in tie-down openings.



Support arms easily adjust along the main frame. Stainless eyebolts for securing tie-downs.



Vertically Mounted Rack

Wall-mounted rack in vertical configuration with additional arms for multiple board storage.

We can customize any of our storage racks to suit your needs.

Aluminum Storage Racks

- Lightweight aluminum frame storage racks for storing multiple canoes, kayaks, paddle boards and other small crafts
- Adjustable height arms with vinyl hull guards (additional arms available for custom configurations)
- Custom end caps with built-in tie down openings (tie-downs sold separately)
- Stainless steel hardware
- Standard aluminum or optional black powder coated finish



Optional Accessories



Adjustable Feet

Ideal for uneven ground. Includes 2 feet, mounting brackets and hardware. **\$165 (pair)**





Additional Support Arms

Includes 2 arms, mounting brackets and hardware. **\$115 (pair)**

Tie-Down Bungees

Adjustable-length (10-48") with a wrap-and-lock system so you can adjust the tension without unclipping the ends. **\$21.**⁹⁸ (pair)

Inventory Reduction Sale!

On all powder coated black residential storage racks.

POWDER COATED BLACK

while supplies last!






| Storage Racks | | | | | STANDARD ALUMINUM | POWDER COATED BLACK |
|--|-------------------|----------------|---------------------------|------------------------|----------------------|--------------------------------------|
| Storage Rack Style | Craft Capacity | Unit Weight | (W × D × H) Dimensions | Arm Length | PRICE | while supplies last SALE PRICE |
| A Double-Sided Rack | 6-crafts | 102 lbs. | 80" × 69" × 67" | 35" | \$ 929 | \$ 1,219 \$1,109 |
| B Mini Rack (double-sided)** | 3-crafts | 42 lbs. | 43" × 56" × 38" | upper 34" lower 18" | \$ 489 | \$ 615 \$579 |
| C Single-Sided Rack | 3-crafts | 76 lbs. | 49" × 69" × 67" | 35" | \$ 699 | \$ 929 \$ 789 |
| D Wall-Mounted Rack | 3-crafts | 44 lbs. | var.† × 38" × 84" | 35" | \$ 519 | \$ 709 \$ 609 |
| E Adjustable Feet (pair) | | 10 lbs. | | | \$ 165 | \$ 190 |
| F Additional Arms (pair) ^{t†} | | 8 lbs. | | 35" | \$ 115 | \$ 140 |

All racks include allen wrench for assembly and adjustment of arm positions. Shipping or Delivery additional - please call for pricing or visit our website. *Assembly service available (additional charge) for racks that are picked-up or delivered only. **Double-sided mini rack is designed as a space saver and requires crafts to be positioned slightly angled on the bottom of the rack. *Wall mount rack dimensions are as follows: Width is variable depending upon installation, Depth is from wall to end of arm. **Additional arms not available for (B) Mini Rack.

Note: Paddle craft should be stored upside-down to prevent collection of water inside the craft.

COMMERCIAL Storage Racks for kayaks, canoes & paddle boards





Concrete mount base for secure, permanent installations (concrete bases not included).



Our commercial / municipal storage racks are manufactured with marine-grade aluminum frames and are available in standard aluminum or black powder coated finish.

- Adjustable height arms with vinyl hull guards
- Custom end caps with built-in tie-down openings (tie-downs sold separately)
- Additional arms available
- Standard aluminum or optional black powder coated finish
- Freestanding and concrete mount models
- We can customize any of our storage racks for your specific needs



| Commercial Storage | Racks | | | | STANDARD ALUMINUM | POWDER COATED BLACK |
|--|---------------------|----------------|---------------------------|---------------|----------------------|------------------------|
| Storage Rack Style | Storage Capacity | Unit Weight | (W × D × H) Dimensions | Arm Length | PRICE | PRICE |
| A Freestanding Double-Sided | 8-crafts | 221 lbs. | 93" × 69" × 83" | 35" | \$1,929 | \$ 2,435 |
| B Concrete Mount | 8-crafts | 172 lbs. | 76" × 69" × 72" | 35" | \$1,809 | \$ 2,290 |
| C Additional Arms (pair) ^{††} | | 18 lbs. | | 35" | \$ 255 | \$ 309 |

All racks include allen wrench for assembly and adjustment of arm positions. Shipping or delivery additional – please visit our website or call for pricing. * Assembly service available (additional charge) for racks that are picked-up or delivered only. Note: Concrete bases not included.

Note: Paddle craft should be stored upside-down to prevent collection of water inside the craft.



A pair of storage arms which mount to the leg pipe of your dock. Arms feature vinyl hull guards and end caps with built-in tie-down openings.

| | STANDARD ALUMINUM | POWDER COATED BLACK |
|-----------------------------|----------------------|--------------------------------|
| Mount Style | PRICE | SALE PRICE* |
| Pipe Mounted (for 1½" pipe) | \$ 175 | \$ 199 \$192 |

Our dock mounted storage racks are designed to attach to the frame or leg pipe of your dock, allowing your deck space to remain open.

- Aluminum arms with vinyl hull-guards
- Custom end caps with built-in tie-down openings

Paddle Products Dock Doctors

Waterfront Specialists

• Stainless steel hardware





*Sale prices on powder coated residential racks while supplies last.

B Two-Craft Storage Rack 2-craft storage rack that mounts to the frame of your dock.

2-craft storage rack that mounts to the frame of your dock. Available for <u>Dock Doctors</u> Steel Truss & Floating Aluminum Track dock systems, as well as a Universal Mount for wood

| dock systems. | STANDARD ALUMINUM | POWDER COATED BLACK |
|--|----------------------|--------------------------------|
| Mount Style | PRICE | SALE PRICE* |
| Steel Truss Frame (Dock Doctors) | \$ 520 | \$ 679 \$615 |
| shown right Aluminum Track Frame (Dock Doctors) | \$ 520 | \$ 679 \$615 |
| Universal Wood Dock | \$ 520 | \$ 679 \$615 |

Note: Not suitable for Dock Doctors standard duty aluminum leg docks. See \bigcirc for rack option for this dock style.

C Kayak/Canoe Roller (dock-mounted)

A single 12" keel roller designed to assist you when moving your small crafts on or off your dock.

| Mount Style | PRICE |
|---|--------|
| Universal Surface Mount (mounts to decking or side of dock frame) | \$ 116 |
| Aluminum Track Frame Mount (Dock Doctors) (fits Dock Doctors aluminum track frame floating docks only) | \$ 116 |
| | |





ALUMINUM TRAILERS for transporting your paddling gear

Our Aluminum Paddlesport Trailers are fully-assembled and manufactured with marine-grade, one-piece aluminum frames. These high-quality, easy to tow, functional trailers will safely transport and store all of your paddling gear.





4' × 5' Deluxe Trailer

with standard height removable load bars

| model # T45DSS | | | |
|-------------------------------|------------------------|--|--|
| Axle | torsion | | |
| Load Bar Length | 72" | | |
| Coupling Size | 2" | | |
| Tire Size | 12" | | |
| Unloaded Weight | 250 lbs. | | |
| GVWR maximum operating weight | 900 lbs. | | |
| Load Capacity | 650 lbs. | | |
| Owenell I anoth | 11' 7" tongue extended | | |
| Overall Length | 8' 7" tongue retracted | | |
| Pod Usight | 24" ground clearance | | |
| Bed Height | 11" load bar clearance | | |

Shipped assembled - prices do not include shipping.



LED lighting




Load bars with custom end caps with built-in tie-down loops & vinyl hull guard included.



Adjustable tongues



Sure-Step®decking on trailer bed



5' × 10' Trailer with multi-craft rack

\$3,739

5' × 10' trailer includes trailer jack. Trailer shipped assembled, rack requires assembly. Prices do not include shipping.

Optional Accessories See more options and accessories online at: www.thedockdoctors.com/trailers



18.5"

Trailer Sideboards (for 4' × 5' trailer)

Turn your 4' × 5' trailer into a full utility trailer with these removable, marine-grade aluminum sideboards. Sideboards are 16" high from the trailer bed and include brackets for mounting load bars. \$469

Load Bar Extender Kit (for 4' × 5' trailer)

This kit raises the load bars from 11" to 18.5" above the trailer bed, allowing room for more gear under your load bars. \$169

Spare Tire and Mount (for all trailers)

DOT approved two-ply 12" or 13" trailer tire with tongue mount.

\$149 / \$189



1-800-870-6756 www.thedockdoctors.com/shop

KAYAK LIFT residential small craft lifts

Our innovative Kayak Lift & Launch features a platform that raises and lowers so you can safely and easily launch your kayak from a seawall or permanent dock.

- Mounts to seawalls or permanent docks
- Manual winch raises and lowers the platform
- Sure-Step[®] UV resistant decking on platform
- Boarding handle with built-in paddle storage hooks
- Adjustable aluminum & vinyl bunks
- Three models available (see chart on p. 9)
- FREE UPS shipping on models KL100-30 & KL100-66L
- Model KL400-72L ships freight visit our website for shipping costs to your location

Watch a video of the kayak lift at: www.thedockdoctors.com/ladder-lift-launch



Model

CL100-66

For sites that are a minimal distance off the water, model KL100-30 Kayak Launch has a lifting height of 30" and can accommodate crafts up to a 38" beam width. Includes manual winch, boarding handle, kayak leash and adjustable bunks.

> \$1,825 Ships FREE within the continental USA



🛛 🕒 Model KL100-66L

Model KL100-66L features a builtin ladder and has a lifting height of 66" and can accommodate crafts up to 38" beam width. Includes manual winch, boarding handle, kayak leash and adjustable bunks.






C) Model KL400-72L

Designed for larger crafts the KL400-72L Kayak Launch features a built-in ladder and has a lifting height of 72" and can accommodate crafts up to 51" beam width. Includes manual winch, boarding handle, kayak leash and adjustable bunks.

> \$3,195 Ships FREIGHT



Paddeb Deck Doctors Waterfront Specialist

Lower launch platform and craft.



Kayak Lift & Launch Specifications & Pricing

| MODEL | KL100-30 | KL100-66L | KL400-72L |
|----------------------|----------|-----------|--------------------|
| Lifting Height | 30" | 66" | 72" |
| Max Craft Weight | 100 lbs. | 100 lbs. | 400 lbs. |
| Max Craft Beam Width | 38" | 38" | 51" |
| Ladder | NO | YES | YES |
| 顾 UPS Shippable* | YES | YES | NO (ships freight) |
| PRICE | \$1,825 | \$2,329 | \$3,195 |

*FREE shipping on KL100-30 and KL100-66L within the continental USA. Shipping additional for Model KL400-72L, please call or visit our website to calculate a shipping cost to your location. Custom lifting heights available, call us for details.

Optional Accessories



Assists in moving your kayak onto the bunks on the Kayak Launch. Bolts to side of platform. Works on all models, but cannot be used in combination with Top Transition Step.

Kayak Roller: \$185



Provides a platform for an easier transition to the ladder or the launch platform. Also assists with loading and unloading your craft to and from the bunks on the Kayak Launch.

Top Transition Step: \$289

Transition down the ladder.



Board your craft.



Concrete Mounting Installation Kit

For installation on concrete surface. Includes (4) pieces of threaded stainless steel rod with Epoxy tube; (4) stainless steel nuts, flat & lock washers & Never-Seez[®]. Note: installation will require an electric hammer drill with concrete bit sized accordingly for the rod listed.

| KL100 kit: \$99 | KL400 kit: \$109 |
|---------------------|---------------------------------|
| 1/2" rod & hardware | ⁵ /8" rod & hardware |

DOCK & LAUNCH residential small craft launch systems



Freestanding Launch Port System

Easily board and launch your craft with our freestanding Launch Port System. Ideal for controlled bodies of water with minimal water fluctuation, the launch system is at a fixed level. Includes (2) standard duty leg dock sections and launch ramp. Custom layouts available for your specific site.



B Grab & Launch Rails (optional)

- Ideal for controlled bodies of water with minimal fluctuation
- Fixed height non-skid Sure-Step® platform
- Non-marring Stoltz[®] rollers
- Custom layouts available by adding more leg dock sections
- Optional grab and launch rails offer more control when gliding on and off the launch platform

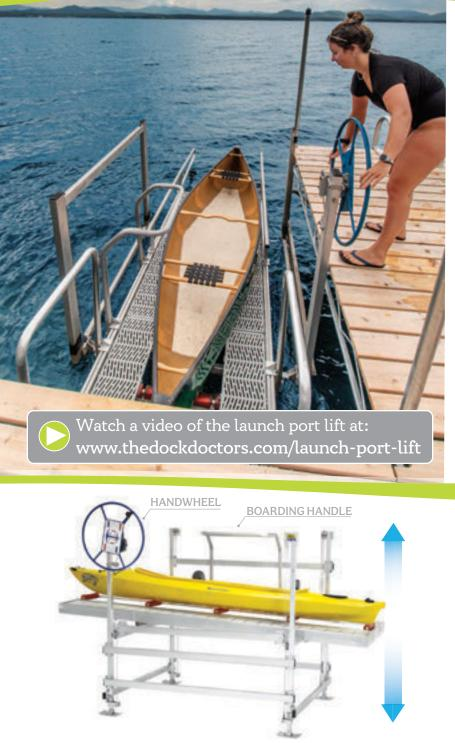
Freestanding Launch Port Standard DUTY ALUMINUM

| Base unit includes: |
|---|
| (1) 4' × 8' & (1) 4' × 10' standard duty leg dock |
| sections and (1) $4' \times 12'$ launch ramp. |

| Item | Price | |
|----------------------------------|----------|--|
| Freestanding Launch Port System | \$ 4,625 | |
| A Boarding handle (optional) | \$ 330 | |
| B Grab & launch rails (optional) | \$ 559 | |

Pipe for upright supports sold separately pending water depth and lengths required.





Launch Port Lift Specs

| Lifting Height | 75" |
|----------------|------|
| Overall Width | 73" |
| Overall Length | 144" |
| Weight | 400 |
| with platform | lbs. |

Launch Port Lift

| Item | Price |
|----------------------------------|----------|
| Assembled | \$ 5,725 |
| Unassembled | \$ 5,498 |
| A Boarding Handle (optional) | \$ 330 |
| B Grab & Launch Rails (optional) | \$ 559 |
| | |


Launch Port Lift

If your water levels fluctuate, our Launch Port Lift raises up to 75" so the water is never out of reach.

- Non-marring Stoltz[®] rollers
- Non-skid Sure-Step[®] platform
- Stainless steel fasteners & cables
- 30" handwheel raises & lowers the platform
- 18" adjustable legs (other lengths available)



A Boarding Handle (optional)



B Grab & Launch Rails (optional)

DOCK & LAUNCH commercial dock & launch systems



Commercial Dock & Launch Systems

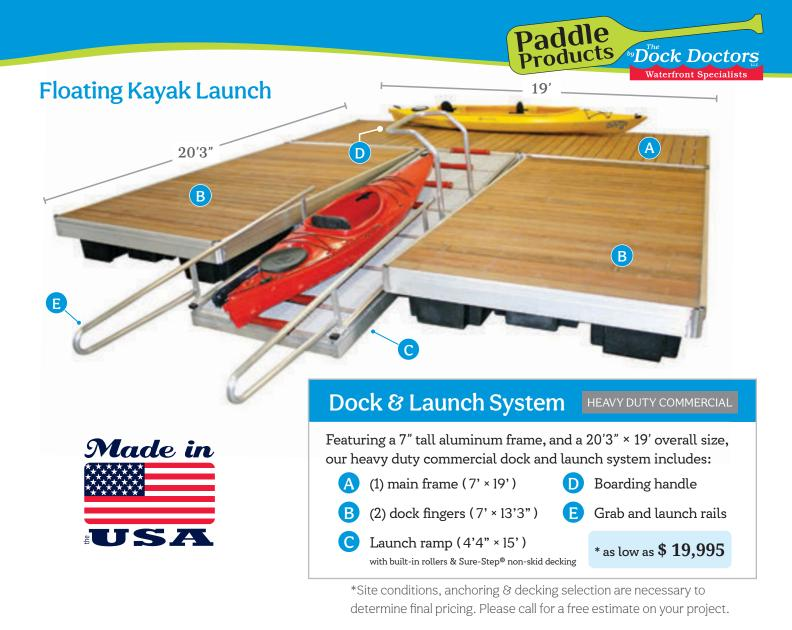
- Heavy-duty system meets commercial & municipal quality standards with a 7" universal track-style frame and composite or Ipe decking.
- Features boarding handle and grab and launch rails. Non-skid surface on the launch platform.
- Can be used as a complete floating dock system, integrated into existing systems, or in conjunction with any of our floating dock systems.
- Optional transfer platform for wheelchair to craft access. Optional ADA curbing and rails.

ADA accessible option




Our ADA transfer platform is available as an option on our launch dock system or can be sold separately and mount to your existing dock.





Residential Floating Dock & Launch

Featuring a 5" tall aluminum frame and 19' × 11' 9" overall size, our medium-duty aluminum floating launch system can be used as an independent launch dock, or as part of a complete dock system to accommodate your other waterfront activities, including swimming, lounging and motor-boating. Find out more at: www.thedockdoctors.com/dock-and-launch-residential



PADDLE & ROWING DOCKS commercial or residential



Heavy Duty Aluminum Paddle Docks

Aluminum frame floating "paddle docks" are readily available with minimal time frames, their modular design allows for a variety of layout options. Available in residential and commercial grades.

- 7" Aluminum Track Frame
- 10"- 12" freeboard (approximate pending sections, size & decking choices)
- Heavy duty, stainless-steel connection hinges
- Optional powder coated frame
- Cedar decking standard
- Upgrade to Ipe hardwood or composite decking
- Black polyethylene flotation filled with expanded polystyrene
- Optional marine grade black vinyl edge fender





More details in our Stock catalog or online at: www.thedockdoctors.com/paddle-docks

City of Dover Cocheco River, Dover, NH

Dock Doctors Waterfront Specialists

- 7" Aluminum Track Frame with 6"– 8" freeboard
- Modular track-style frame allows easy additions of optional components & multiple layout options
- Heavy duty, stainless-steel connection hinges
- Black polyethylene flotation filled with expanded polystyrene
- Optional debris diverter protects the dock from floating debris often seen in river settings

Heavy Duty Aluminum Rowing Docks


Our heavy duty, aluminum frame rowing docks are designed for commercial or residential applications. Featuring a modular design, they can be configured in a variety of layouts.

More details in our Stock catalog or online at: www.thedockdoctors.com/rowing-docks



Connect-A-Dock benefits:

- Modular design
- Easy to install
- UV protected
- Environmentally friendly
- Does not contain CCA
- Salt water safe
- 8 year product warranty



Paddle Products

By Dock Doctors Waterfront Specialists

The Dock Doctors are the exclusive distributors of **Connect-A-Dock** products for New England and New York. Please contact us for details and pricing.


1-800-870-6756 www.thedockdoctors.com/shop



Launch Systems Commercial & Residential

Rowing Docks







© Copyright 2021. Prices subject to change.

800-870-6756 www.thedockdoctors.com/paddle-products