


STORAGE RACKS for kayaks, canoes & paddle boards



Aluminum Storage Racks

- Lightweight aluminum frame storage racks
- Store multiple canoes, kayaks, paddle boards and other small crafts
- Adjustable height arms with vinyl hull guards (additional arms available for custom configurations)
- Custom end caps with built-in tie down openings (tie-downs sold separately)
- Stainless steel hardware
- Standard aluminum or optional black powder coated finish









Storage Racks				STANDARD ALUMINUM	POWDER COATED BLACK	
Storage Rack Style	Storage Capacity	Unit Weight	$(W \times D \times H)$ Dimensions	Arm Length	PRICE	PRICE
A Double-Sided Rack	6-crafts	102 lbs.	80"×69"×67"	35"	\$ 915	\$ 1,219
B Mini Rack (double-sided)**	3-crafts	42 lbs.	43"×56"×38"	upper 34" lower 18"	\$ 479	\$ 615
C Single-Sided Rack	3-crafts	76 lbs.	49"×69"×67"	35"	\$ 689	\$ 929
D Wall-Mounted Rack	3-crafts	44 lbs.	var.†×38"×84"	35"	\$ 509	\$ 709
Adjustable Feet (pair)		10 lbs.			\$ 162	\$ 190
Additional Arms (pair)		8 lbs.		35"	\$ 110	\$ 140



All racks include allen wrench for assembly and adjustment of arm positions. Shipping or Delivery additional - please call for pricing or visit our website. *Assembly service available (additional charge) for racks that are picked-up or delivered only. **Double-sided mini rack is designed as a space saver and requires crafts to be positioned slightly angled on the bottom of the rack. †Wall mount rack dimensions are as follows: Width is variable depending upon installation, Depth is from wall to end of arm. ††Additional arms not available for (B) Mini Rack.

Note: paddle craft should be stored upside-down to prevent collection of water inside the craft.



A Double-sided storage rack in black powder coated finish



Wall-mounted rack mounted vertically with additional arms added for multiple board storage.

We can customize any of our storage racks to suit your needs.



Marine-grade vinyl hull guards & custom end caps with built-in tie down openings.



Support arms easily adjust along the main frame. Stainless eye-bolts for securing tie-downs on inside of craft.

Optional Accessories



Adjustable Feet


Ideal for uneven ground. Includes 2 feet, mounting brackets and hardware.



Additional Support Arms

Includes 2 arms, mounting brackets and hardware.

COMMERCIAL STORAGE RACKS



All support
arms have marine
grade vinyl hull guards and
custom end caps with built-in tie down
openings. Customize your rack with
additional support arms.

Concrete mount base for secure, permanent installations (concrete bases not included).



Our commercial / municipal storage racks are manufactured with marine-grade aluminum frames and are available in standard aluminum or black powder coated finish.

- Adjustable height arms with vinyl hull guards
- Custom end caps with built-in tie down openings (tie-downs sold separately)
- Additional arms available
- Standard aluminum or optional black powder coated finish
- Freestanding and concrete mount models
- We can customize any of our storage racks for your specific needs



Commercial Storage R	lacks				STANDARD ALUMINUM	POWDER COATED BLACK
Storage Rack Style	Storage Capacity	Unit Weight	(W×D×H) Dimensions	Arm Length	PRICE	PRICE
A Freestanding	8-crafts	221 lbs.	93"×69"×83"	35"	\$ 1,899	\$ 2,379
B Concrete Mount	8-crafts	172 lbs.	76"×69"×72"	35"	\$ 1,779	\$ 2,239
C Additional Arms (pair) ††		18 lbs.		35"	\$ 249	\$ 299




All racks include allen wrench for assembly and adjustment of arm positions. Shipping or delivery additional - please visit our website or call for pricing. * Assembly service available (additional charge) for racks that are picked-up or delivered only. Note: Concrete bases not included.

Note: paddle craft should be stored upside-down to prevent collection of water inside the craft.



A Single-Craft Storage Arms (fit 1 1/2" pipe)



A pair of storage arms which mount to the leg pipe of your dock. Arms feature vinyl hull guards and end caps with built in tie-down openings.

	ALUMINUM	COATED BLACK
Mount Style	PRICE	PRICE
Pipe Mounted (for 1½" pipe)	\$ 172	\$ 199

Our dock mounted storage racks are designed to attach to the frame or leg pipe of your dock, allowing your deck space to remain open.

- Aluminum arms with vinyl hull-guards
- Custom end caps with built-in tie down openings
- Stainless steel hardware





B Two-Craft Storage Rack

2-craft storage rack that mounts to the frame of your dock.
Available for **Dock Doctors** Steel Truss & Floating Aluminum Track dock systems, as well as a Universal Mount for wood dock systems.

STANDARD

POWDER

	ALUMINUM	COATED BLACK
Mount Style	PRICE	PRICE
Steel Truss Frame (Dock Doctors)	\$ 515	\$ 679
Aluminum Track Frame (Dock Doctors)	\$ 515	\$ 679
Universal Wood Dock	\$ 515	\$ 679

Note: Not suitable for *Dock Doctors* standard duty aluminum leg docks. See (A) for rack option for this dock style.



C Kayak/Canoe Roller (dock-mounted)

A single 12" keel roller designed to assist you when moving your small crafts on or off your dock.

Mount Style	PRICE
Universal Surface Mount (mounts to decking or side of dock frame)	\$ 114
Aluminum Track Frame Mount (Dock Doctors)	\$ 114

(fits Dock Doctors aluminum track frame floating docks only)



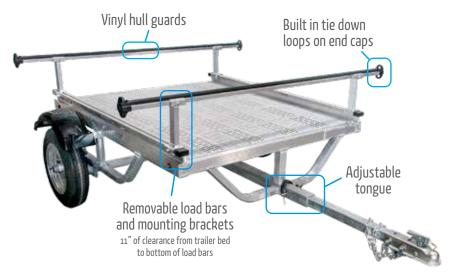
ALUMINUM TRAILERS for transporting your paddling gear

Our Aluminum Paddlesport Trailers are fully-assembled and manufactured with marine-grade, one-piece aluminum frames. These high-quality, easy to tow, functional trailers will safely transport and store all of your paddling gear.

4' x 5' trailer above shown with optional load bar extender kit.

4' × 5' Deluxe Trailer with removable load bars

\$2,169



4' × 5' trailer includes standard height load bars. Shipped assembled - prices do not include shipping.



LED lighting

Arms with custom end caps & vinyl hull guard included



Built-in tie down loops on end caps



Adjustable tongues



Axle	torsion		
Load Bar Length	72"		
Coupling Size	2"		
Tire Size	12"		
Unloaded Weight	250 lbs.		
GVWR maximum operating weight	900 lbs.		
Load Capacity	650 lbs.		
Overall Length	11' 7" tongue extended		
Overall Length	8' 7" tongue retracted		
Dadllaiabt	24" ground clearance		
Bed Height	11" load bar clearance		



The 4' × 5' trailer stands up for storage



We ship our trailers to anywhere in the continental US



Sure-Step®decking on trailer bed

5' × 10' Trailer with multi-craft rack model # T510MCR Axle torsion 45" Arm Length 2." Coupling Size 13" Tire Size Unloaded Weight 475 lbs. **GVWR** maximum 2,200 lbs. operating weight Load Capacity 1.480 lbs. 16' 7" tongue extended Overall Length 13' 7" tongue retracted Bed Height 16" ground clearance





$5' \times 10'$ Trailer with multi-craft rack

\$3,669

5' × 10' trailer includes trailer jack. Trailer shipped assembled, rack requires assembly. Prices do not include shipping.

We can manufacture custom trailers designed for your specific needs.
Contact us at 1(800) 870-6756 for more information.

Optional Accessories

See more options and accessories online at: www.thedockdoctors.com/trailers



Trailer Sideboards (for 4' × 5' trailer)

Turn your $4' \times 5'$ trailer into a full utility trailer with these removable, marine-grade aluminum sideboards. Sideboards are 16'' high from the trailer bed and include brackets for mounting load bars. \$459



Load Bar Extender Kit (for 4' × 5' trailer)

This kit raises the load bars from 11" to 18.5" above the trailer bed, allowing room for more gear under your load bars. \$165

Spare Tire and Mount (for all trailers)

DOT approved two-ply 12" or 13" trailer tire with tongue mount.

\$146 / \$187



DOCK & LAUNCH residential small craft launch lifts



- Mounts to seawalls or permanent docks
- Manual winch raises and lowers the platform (electric winch available for models with ladder - KLL-100 and KLL-400)
- Sure-Step[®] UV resistant decking on platform
- Boarding handle with built-in paddle hooks
- Adjustable aluminum & vinyl bunks
- Three models available (see chart on p. 9)
- FREE UPS shipping on KLL-100 & KDL-100
- Model KLL-400 ships freight

Watch a video and learn more at: thedockdoctors.com/ladder-lift-launch








Lower launch platform and craft.Transition down the ladder.Board your craft.Glide smoothly off.







For docks that are a minimal distance off the water, our dock mounted Kayak Launch has a lifting height of 30" and can accommodate crafts up to a 38" beam width. Includes manual winch, boarding handle, kayak leash and adjustable bunks.



\$1,799





Mounts to seawalls and permanent docks, the KLL-100 Kayak Launch has a lifting height of 66" and can accommodate crafts up to 38" beam width. Includes manual winch, boarding handle, kayak leash and adjustable bunks. Optional electric winch available.



\$2,299





Designed for larger crafts the KLL-400 Kayak Launch has a lifting height of 72" and can accommodate crafts up to 51" beam width. Includes manual winch, boarding handle, kayak leash and adjustable bunks. Optional electric winch available.



\$3,149

Ships FREIGHT (shipping additional

Kayak Lift & Launch Specifications & Pricing

MODEL	KDL-100	KLL-100	KLL-400
Lifting Height	30"	66"	72"
Max Craft Weight	100 lbs.	100 lbs.	400 lbs.
Max Craft Beam Width	38"	38"	51"
Ladder	NO	YES	YES
UPS Shippable*	YES	YES	NO (ships freight)
PRICE	\$1,799	\$2,299	\$3,149

*FREE shipping on KLL-100 and KDL-100 within the continental USA. Shipping additional for model KLL-400, please call for shipping costs. Custom lifting heights available, call us for details.

Concrete Mounting Installation Kit

For installation on concrete surface. Includes (4) pieces of threaded stainless steel rod with Epoxy tube; (4) stainless steel nuts, flat & lock washers & Never-Seez®. Note: installation will require an electric hammer drill with concrete bit sized accordingly for the rod listed.



KLL-100 kit: \$99 1/2" rod and hardware

KLL-400 kit: \$109 %" rod and hardware

Optional Accessories



Kayak Roller: \$184

not available for use with top transition step



Top Transition Step: \$285



Upgrade to an electric drive Call or email for pricing & order time-frame

DOCK & LAUNCH residential small craft launch systems



Freestanding Launch Port System

Easily board and launch your craft with our freestanding Launch Port System. Ideal for controlled bodies of water with minimal water fluctuation, the launch system is at a fixed level. Includes (2) standard duty leg dock sections and launch ramp. Custom layouts available for your specific site.

- Ideal for controlled bodies of water with minimal fluctuation
- Fixed height non-skid Sure-Step[®] platform
- Non-marring Stoltz[®] rollers
- Custom layouts available by adding more leg dock sections
- Optional grab and launch rails offer more control when gliding on and off the launch platform

Freestanding Launch Port STANDARD	DUTY ALUMINUM
Base unit includes: (1) 4' × 8' & (1) 4' × 10' standard duty leg dock sections and (1) 4' × 12' launch ramp. Item	SURE-STEP® Price
Freestanding Launch Port System	\$ 4,479
A Boarding handle (optional)	\$ 330
B Grab and launch rails (optional)	\$ 559

Pipe for upright supports sold separately pending water depth and lengths required.



Launch Port Lift

If your water levels fluctuate, our Launch Port Lift raises up to 75" so the water is never out of reach.

- Non-marring Stoltz[®] rollers
- Non-skid Sure-Step[®] platform
- Stainless steel fasteners & cables
- 30" handwheel raises & lowers the platform
- 18" adjustable legs (other lengths available)



Launch Port Lift Specs

Ladilliii oi t Lii	i Specs
Lifting Height	75"
Overall Width	73"
Overall Length	144"
Weight	400
with platform	lbs.

Launch Port Lift	
Item	Price
Assembled	\$ 5,015
Unassembled	\$ 4,790
A Boarding Handle (optional)	\$ 330

B Grab & Launch Rails (optional) \$ 559

DOCK & LAUNCH: Commercial Dock & Launch Systems



Commercial Dock & Launch Systems

- Heavy-duty system meets commercial & municipal quality standards with a 7" universal track-style frame and composite or Ipe decking.
- Features boarding handle and grab and launch rails.
 Non-skid surface on the launch platform.
- Can be used as a complete floating dock system, integrated into existing systems, or in conjunction with any of our floating dock systems.
- Optional transfer platform for wheelchair to craft access. Optional ADA curbing and rails.





Our ADA transfer platform is available as an option on our launch dock system or can be sold separately and mount to your existing dock.











for safe and easy boarding

Dock & Launch System

HEAVY DUTY COMMERCIAL

Featuring a 7" tall aluminum frame, and a 20'3" × 19' overall size, our heavy duty commercial dock and launch system includes:

- Λ (1) main frame (7' × 19')
- B (2) dock fingers (7' × 13'3")
- *as low as \$ 19,995
- Launch ramp (4'4" × 15')
 with built in rollers & Sure-Step® non-skid decking
- Boarding handle
- Frab and launch rails

*Site conditions, anchoring & decking selection are necessary to determine final pricing. Please call for a free estimate on your project.




The YAKport launch makes getting in and out of the water easy for beginners or experienced users. The YAKport can be installed to virtually any floating or fixed dock and can be used for kayaks, canoes or stand up paddle boards (SUP) up to 34" wide. Made from highly durable UV protected polyethylene.

YAKport: \$620 MSRP

Please see p. 42 of our Stock Catalog or visit our website at: www.thedockdoctors.com/yakport

PADDLE & ROWING DOCKS Commercial or Residential



Heavy Duty Aluminum Paddle Docks

Aluminum frame floating "paddle docks" are made in the USA and readily available with minimal timeframes, their modular design allows for a variety of layout options. Available in residential and commercial grades.

- 7" Aluminum Track Frame (approximate — pending sections, size & decking choices)
- 10"—12" freeboard
- Heavy duty, stainless-steel connection hinges
- Optional powder coated frame
- Cedar decking standard
- Upgrade to Ipe hardwood or composite decking
- Foam filled black polyethylene floats
- Optional marine grade black vinyl edge fender

full details in our Stock catalog or online at: www.thedockdoctors.com/paddle-docks







Dock Doctors
Waterfront Specialists

- 7" Aluminum Track Frame with 6"– 8" freeboard
- Modular track-style frame allows easy additions of optional components & multiple layout options
- Heavy duty, stainless-steel connection hinges
- Foam filled black polyethylene floats
- Optional debris diverter protects the dock from floating debris often seen in river settings

Heavy Duty Aluminum Rowing Docks


Our heavy duty, aluminum frame rowing docks are designed for commercial or residential applications. Featuring a modular design, they can be configured in a variety of layouts.

full details in our Stock catalog or online at: www.thedockdoctors.com/rowing-docks



Connect-A-Dock benefits:

- Modular design
- Easy to install
- UV protected
- Environmentally friendly
- Does not contain CCA
- Salt water safe
- 8 year product warranty



The Dock Doctors are the exclusive distributors of **Connect-A-Dock** products for New England and New York. Please contact us for details and pricing.



