
# **Dock & Launch** *Residential Launch Port Lift*



Watch a video of the launch port lift at: www.thedockdoctors.com/launch–port–lift

#### Launch Port Lift

- Ideal for fluctuating water
- Aluminum vertical boat lift with launch port
- Non-marring Stoltz<sup>®</sup> rollers
- Non-skid Sure-Step<sup>®</sup> platform
- 30" handwheel raises & lowers the platform
- Includes 18" adjustable legs (other lengths available)
- Stainless steel fasteners & cables

| Launch Port Lift              | FREE<br>delivery  |
|-------------------------------|-------------------|
| ltem                          | Price             |
| Assembled                     | \$ 4,689          |
| Unassembled                   | \$ 4,489          |
| Boarding Handle (optional)    | \$ 325            |
| Grab and launch Rails (option | al) <b>\$ 550</b> |



30" handwheel easily raises & lowers the launch platform.
B Easy-access boarding handle (optional).
C Grab and launch rails (optional).



## **Dock & Launch** *Residential Freestanding Launch Port System*







Grab and launch rails

- Ideal for controlled bodies of water with minimal fluctuation
- Non-marring Stoltz<sup>®</sup> rollers
- Variety of layouts available by adding more leg dock sections to accommodate individual sites
- Optional grab and launch rails offer more control for gliding on and off the launch platform
- See our *Paddle Products* catalog or visit our website for more details

#### Freestanding Launch Port Standard Duty Aluminum

# Base unit includes:<br/>(1) 4' × 8' & (1) 4' × 10' standard duty leg dock<br/>sections and (1) 4' × 12' launch ramp.SURE-STEP®ItemPriceFreestanding Launch Port System\$ 4,300Boarding handle (optional)\$ 325Grab & launch rails (optional)\$ 550

**Commercial Launch Systems** See pages 51 in our CUSTOM catalog of visit our website for more details on our commercial launch systems.



#### Floating Kayak Launch (shown left)

Can be used as an independent launch, as a complete floating dock system, integrated into existing systems, or in conjunction with any of our floating dock systems.


#### Floating "add-on" Kayak Launch (shown right)

Ideal to add onto existing municipal or commercial floating dock systems.



# **Dock & Launch** *Residential Small Craft Launch Systems & Lifts*

Our innovative *Kayak Lift & Launch systems* provide a smooth transition for you and your paddle craft to and from the water. Available with built-in ladder to accommodate seawalls or permanent docks or without the ladder for docks that are only a minimal distance off the water.



Shown Above: Model KLL-100 for crafts up to 100 lbs. Our KLL-400 model (see B on page 49) accommodates larger crafts such as the Hobie Mirage® Tandem.

- Ladder Lift mounts to seawalls or permanent docks and have a lifting height of 6' (standard model) or 8' (tall model)
- Manual winch to raise and lower the platform (electric winch available for ladder models KLL-100 and KLL-400)
- Units without the ladder option offer 30" of lift height
- All models include boarding handle with built-in paddle hooks
- Sure-Step<sup>®</sup> UV resistant decking on platform
- Adjustable aluminum & vinyl bunks
- 100 lb. capacity lifts available with or without the ladder
- 400 lb. capacity lift available with ladder only









Left: Sure-Step® decking on platform. Adjustable aluminum & vinyl bunks accommodate all kayaks, canoes & paddle boards (not designed for Jet skis).

#### Kayak Ladder Lift & Launch For sites with fluctuating water

Our Kayak Ladder Lift & Launch has a lifting height of 6' or 8' and mounts to seawalls or permanent docks. Includes manual winch, boarding handle, kayak leash and adjustable aluminum & vinyl bunks.

| Model                          | Lifting<br>Height | Max Craft<br>Weight | ALUMINUM |
|--------------------------------|-------------------|---------------------|----------|
|                                |                   |                     | Price    |
| A KLL-100-6S with manual winch | 6 feet            | 100 lbs.            | \$ 2,149 |
| KLL-100-8T with manual winch   | 8 feet            | 100 lbs.            | \$ 2,549 |
| B KLL-400-6S with manual winch | 6 feet            | 400 lbs.            | \$ 3,149 |
| B KLL-400-8T with manual winch | 8 feet            | 400 lbs.            | \$ 3,549 |

# Model KLL-100





#### **Optional Accessories**



Kayak Roller: **\$170** not available for use with top transition step



Top Transition Step: \$265



Electric Winch A/C: **\$495**\* D/C: **\$495**\*

\*Note: Prices are if purchased with a new lift. The price is \$575 when purchasing for an existing lift.

#### Kayak Launch: *Dock Mounted*

For docks that are a minimal distance off the water, our dock mounted Kayak Launch has a lifting height of 30". Includes manual winch, boarding handle, kayak leash and adjustable aluminum & vinyl bunks.

|                                | Lifting | Max Craft | ALUMINUM |
|--------------------------------|---------|-----------|----------|
| Model                          | Height  | Weight    | Price    |
| C KDL-100<br>with manual winch | 30"     | 100 lbs.  | \$ 1,949 |

#### Concrete Mounting Installation Kit (not shown)

Includes parts for installation on concrete surface.

KLL100 Install Kit: (4) pieces of ½" threaded stainless steel rod with Epoxy tube; (4) stainless steel ½" nuts, flat & lock washers & Never-Seez®. \$99 KLL400 Install Kit: (4) pieces of ½" threaded stainless steel rod with Epoxy tube; (4) stainless steel ½" nuts, flat & lock washers & Never-Seez®. \$109 Note: installation will require an electric hammer drill with concrete bit sized accordingly for the rod listed above.

# **Commercial & Municipal**

# Dock & Launch Systems / Heavy Duty Aluminum



Floating Kayak Launch (shown above)



**Boarding Handle** for easy craft entry



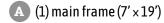
Grab & Launch rails for smooth launching

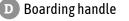
#### Our floating aluminum Commercial Dock & Launch System offers a modular design and multiple layout options.

- Heavy-duty system meets commercial & municipal quality standards with a 7" universal track-style frame and composite or Ipe decking.
- Features boarding handle and grab and launch rails. Non-skid surface on the launch platform. Optional transfer station for wheelchair to craft access. Optional ADA curbing & rails.
- Can be used as an independent launch, as a complete floating dock system, integrated into existing systems, or in conjunction with any of our floating dock systems.

#### Heavy Duty Dock & Launch System

Featuring a 7" tall aluminum frame, and 20'3" × 19' overall size, our heavy duty dock and launch system includes:





**B** (2) dock fingers (7' × 13'3")

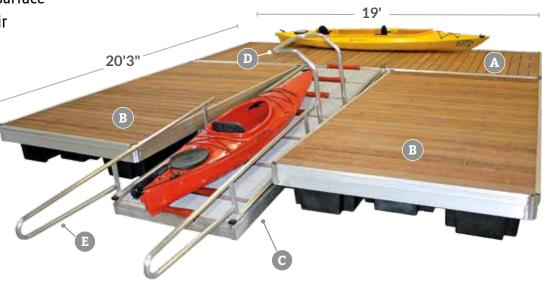
- E Grab & launch rails
- Launch ramp (4'4" × 15') with built in rollers & Sure-Step® non-skid decking

#### Floating add-on kayak launch

Ideal to add onto existing municipal or commercial floating dock systems that want to upgrade to provide a safer launching experience for paddlers. Please contact us for a free quote on your project.







See a video of our launch docks in use at: www.thedockdoctors.com/launch-dock



## **Commercial & Municipal**


# Dock & Launch Systems / Heavy Duty Aluminum







Optional wheelchair transfer station.



Independent launch with optional transfer station.